

# Komodo II Dual CLHS compatible Dual CLHS Frame Grabber

### **Innovative Approach**

Komodo II Dual CLHS compatible is the best-in-class Frame Grabber, supporting the CLHS compatible v1.2 standard. It can receive video streams from up to 2 CLHS compatible v1.2 links in single, dual or quad modes. It can also be used for simultaneous capture from multiple cameras. Each link supports standard CLHS compatible v1.2 bitrates of up to 10.3125 Gbps. These features make the Komodo II Dual CLHS compatible ideally suited for industrial, defense and aerospace Machine Vision Systems and applications.

### **Intelligent Design**

The **Komodo II Dual CLHS compatible** can easily receive video streams on the CLHS compatible links and transmit them to computer memory through the PCIe interface. This product also provides an external GPIO for machine control signals, such as triggers, timers, shaft encoders, exposure control and general I/O which can be controlled aside video stream acquisition. Our frame grabber uses standard SFP+connectors as a CLHS compatible v1.2 interface to the camera. It utilizes PCIe 3.0 x8 links for communication with Host PC for video uploading and configuration.

#### **Key Features:**

- Up to 2 CLHS compatible links support
- Up to 2 Multi-streams
- PCI Express card
- PCle 3.0 x8 bus
- 4 GB DDR4 frame buffer
- · Camera controls and triggers
- Per-Link LED indication
- Flexible GPIO interface:
  - 4 TTL configurable I/Os
  - 4 LVTTL configurable I/Os
  - 2 LVDS inputs
  - 2 LVDS outputs
  - 4 opto-isolated inputs
  - 4 opto-isolated outputs
  - 4 quadrature rotary encoders
  - Integrated strobe controller
  - 4 timers
- CLHS compatible v1.2 compliant
- Multiple camera synchronization
- Multiple Frame Grabbers synchronization
- SFP+ connectors for CLHS compatible links
- GUI Interface
- Supporting Windows, Linux OS and Nvidia Jetpack
- API for custom application development
- Plug-in modules for Matlab, HALCON, Cognex and Labview
- Gen<i>Cam compliant
- GenTL support
- Data rates up to 10.3125 Gbps per link
- Transfer rates of up to 6,695 MB/s
- 0 °C to +50 °C operating environment temperatures

## TECHNICAL DATA

Mechanical	
Form factor	PCI Express card
Format	Standard profile, half-length, 8-lane PCI Express card
Cooling method	Air cooling, fan-cooled heatsink (Optional passive heatsink)
Mounting	For insertion in a standard height, 8-lane or higher, PCI Express card slot
Connectors	<ul> <li>Ports 1 through 2 via x2 SFP+ connectors for CLHS compatible v1.2 interface</li> <li>x1 I/O connector 26-pin 2-row 0.1" pitch pin header with shrouding on board</li> </ul>
Dimensions	167.65 mm x 111.15 mm (6.6" x 4.4")
Weight	183 g (6.5 oz)

Host Bus	
Standard	PCI Express 3.0
Link width	<ul><li>8 lanes</li><li>1, 2 or 4 lanes with reduced performance</li></ul>
Link speed	<ul><li>8.0 GT/s (PCIe 3.0)</li><li>5.0 GT/s (PCIe 2.0) with reduced performance</li></ul>
Maximum payload size	2,048 bytes
DMA	<ul> <li>64-bit addressing support</li> <li>Scatter gather support</li> <li>Physical address support (GPU transfers)</li> </ul>
Peak delivery bandwidth	7,877 MB/s
Effective (sustained) delivery bandwidth	6,695 MB/s (Host PC dependent)
Power consumption	16 W, excluding camera and I/O power output

Camera / Video Inputs	
Interface standard(s)	CLHS compatible v1.2
Status LEDs	<ul><li>1 bicolor status LED per camera connector</li><li>4 System status LEDs</li></ul>
Number of cameras	Up to 2
Number of links per single camera	Up to 2
Number of streams per single camera	Up to 2
Total number of streams per frame grabber	Up to 2
Synchronization between cameras	Yes
Line-scan cameras supported	Yes

Maximum aggregated camera data transfer rate	20.6 Gbit/s
Supported down-connection speeds	• 10.3125 GT/s
Supported up-connection speeds	• 10.3125 GT/s
Maximum stream packet size	8,192 bytes
Power over protocol	
Camera types	<ul> <li>Area-scan cameras:</li> <li>Gray-scale and color (RGB and Bayer CFA)</li> <li>Single-tap (1X-1Y) progressive-scan</li> <li>Single-tap (1X-1Y) interlaced</li> <li>Line-scan cameras:</li> <li>Gray-scale and color RGB</li> </ul>
Camera pixel formats supported	<ul> <li>Raw, Monochrome, Bayer, RGB, YUV, YCbCr and RGBA (PFNC names):</li> <li>Raw</li> <li>Mono8, Mono10, Mono12, Mono14, Mono16</li> <li>BayerXX8, BayerXX10, BayerXX12, BayerXX14, BayerXX16 where XX = GR, RG, GB, or BG</li> <li>RGB8, RGB10, RGB12, RGB14, RGB16</li> <li>RGBA8, RGBA10, RGBA12, RGBA14, RGBA16</li> <li>YUV411_8, YUV411_10, YUV411_12, YUV411_14, YUV411_16</li> <li>YUV422_8, YUV422_10, YUV422_12, YUV422_14, YUV422_16</li> <li>YUV444_8, YUV444_10, YUV444_12, YUV444_14, YUV444_16</li> <li>YCbCr601_411_8, YCbCr601_411_16</li> <li>YCbCr601_422_8, YCbCr601_422_10, YCbCr601_422_12, YCbCr601_422_14, YCbCr601_422_16</li> <li>YCbCr601_444_8, YCbCr601_444_10, YCbCr601_444_12, YCbCr601_444_14, YCbCr601_444_16</li> </ul>

General Purpose Inputs and Outputs	
Number of lines	20 I/O lines:  • 2 differential inputs  • 2 differential outputs  • 4 singled-ended TTL inputs/outputs  • 4 singled-ended LVTTL inputs/outputs  • 4 opto-isolated inputs]  • 4 opto-isolated outputs
Usage	<ul> <li>Any System I/O input lines can be connected to any I/O output line</li> <li>Any I/O input line can be used to decode A/B and Z signals of a motion encoder</li> <li>Any I/O input line can generate any trigger event</li> <li>Any I/O input line can trigger a timer</li> </ul>
Electrical specifications	<ul> <li>Differential lines - LVDS compatible</li> <li>TTL lines: 5 V TTL compliant</li> <li>LVTTL lines: 3.3 V LVTTL compliant</li> <li>Isolated lines: opto-isolated lines with voltage range up to 30 V</li> </ul>
Filter control	<ul> <li>Glitch removal filter for Encoders and Triggers</li> <li>Configurable filter time between 0 µs and 34 ms</li> <li>Filter time resolution of 8 ns</li> </ul>
Polarity control	Yes

Encoders	<ul> <li>4 quadrature encoders with A/B and Z inputs</li> <li>32-bit position counter</li> <li>Forward and backward counting</li> <li>Position trigger support</li> <li>Noise filtering</li> </ul>
Timers	<ul><li>4 general purpose timers</li><li>Configurable delay and duration</li><li>32-bit accumulator</li></ul>
Event reporting	<ul> <li>64-bit system timestamp event reporting</li> <li>Each I/O line can generate event on configurable edge</li> <li>Each Timer can generate event</li> <li>Each encoder can generate event</li> </ul>

Frame Grabber Synchronization	
Synchronization	Precise area and line-scan cameras synchronization across different frame grabbers

Area-Scan Camera Control	
Trigger	<ul> <li>Precise control of asynchronous reset cameras, with exposure control.</li> <li>Support of camera exposure/readout overlap</li> <li>Support of triggering from encoder or timer</li> <li>Support of external hardware trigger, with optional delay, filtering and trigger decimation</li> </ul>
Strobe	Accurate control of the strobe position for strobe light sources. Support of early and late strobe pulses

Line-Scan Camera Control	
Scan/page trigger	<ul> <li>Precise control of start-of-scan and end-of-scan triggers</li> <li>Support of external hardware trigger, with optional delay and filtering</li> <li>Support of triggering from encoder</li> <li>Support of infinite acquisition without missing lines</li> </ul>
Line trigger	Support for quadrature motion encoders, with programmable filters, selection of acquisition direction and backward motion compensation
Line strobe	Accurate control of the strobe position for strobe light sources

On-Board Processing	
On-board memory	4 GB DDR4
Bayer De-Mosaic	<ul> <li>Full 16-bit resolution</li> <li>Bilinear 3x3</li> <li>Bilinear 3x2 for linescan with gradient correction</li> </ul>
Color transformation	<ul> <li>Full 16-bit resolution 18-bit coefficients table</li> <li>Color space conversion</li> <li>Gain and Offset</li> </ul>
Decimation	Line skip
Additional features	Unpacking of 10/12/14-bit to 16-bit LSB aligned
Frame timestamp	64-bit with 8 ns precision

Data stream statistics	Measurement of:  • Frame rate  • CRC Errors  • Received/Dropped frames  • Received/Dropped packets  • Test packets
Event signaling and counting	The application software can be notified of the occurrence of various events:  • Newly acquired buffers  • I/O events  • Timer events  • Encoder events

Software	
Host PC operating system	<ul> <li>Microsoft Windows 10 64-bit version</li> <li>Microsoft Windows 11 64-bit version</li> <li>Signed and certified kernel driver supporting Windows 10 and 11</li> <li>Source code Linux kernel driver (Automaticlly compiled during installation)</li> <li>Tested for Ubuntu 18.04, 20.04 and 22.04 versions</li> <li>Nvidia Xavier AGX (Jetpack 5.1.1 and 4.6.1)</li> <li>Nvidia Orin AGX (Jetpack 5.1.1)</li> </ul>
Gen <i>Cam</i>	<ul><li>Support of Gen<i>Cam 3.2</i></li><li>Full camera and Frame Grabber parameters configuration</li></ul>
Buffer management	<ul> <li>Circular buffer support</li> <li>Accumulation of several frames/lines to single buffer to reduce CPU load</li> <li>Flexible buffer queuing</li> <li>DMA Buffer filling directly to system memory</li> </ul>
GUI	<ul> <li>Supported for Windows and Linux OS</li> <li>Multi camera display and configuration</li> <li>Image/video recording and playback</li> </ul>
Debugging capabilities	<ul><li>Event logging</li><li>Statistics counters</li></ul>
APIs	<ul> <li>Gen<i>Cam, GenTL producer libraries, ANSI C, Python and NET bindings</i></li> <li>x86_64 dynamic library designed to be used with ISO-compliant C runtime</li> <li>Allows for development of x86_64 applications</li> <li>Plug-in modules for Matlab, HALCON, Cognex and Labview</li> <li>Export straightforward, unified and easy-to-use API across all Grabber types</li> <li>Include practical examples based on API functions, for supported language wrappers</li> <li>Documentation include sample snippets for API usage</li> </ul>

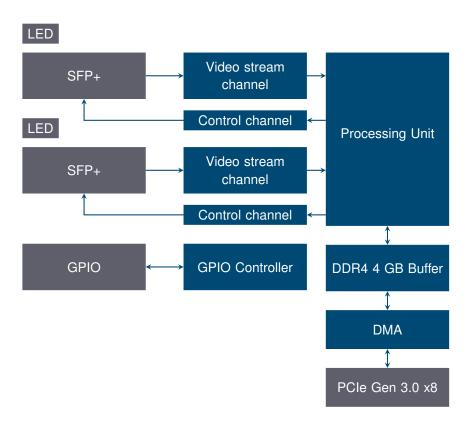
Environmental Conditions	
Operating ambient air temperature	0 °C to +50 °C ( 32 °F to +122 °F)
Operating ambient air humidity	10% to 90% RH non-condensing
Storage ambient air temperature	-20 °C to +70 °C ( -4 °F to +158 °F)

Storage ambient air humidity	10% to 90% RH non-condensing
Shock/Vibration	-

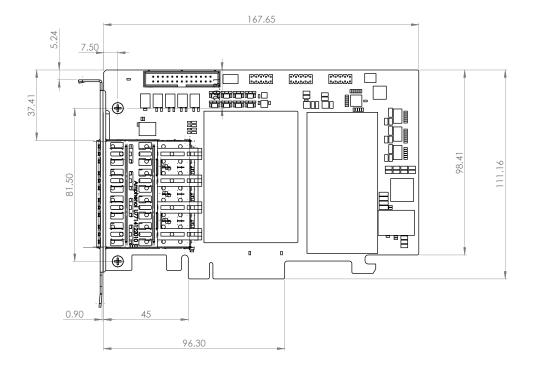
Certifications	
Electromagnetic - EMC standards	<ul> <li>The European Council EMC Directive 2004/108/EC</li> <li>The Unites States FCC rule 47 CFR 15</li> </ul>
EMC - Emission	<ul><li>EN 55022:2010 Class B</li><li>FCC 47 Part 15 Class B</li></ul>
EMC - Immunity	<ul> <li>EN 55024:2010 Class B</li> <li>EN 61000-4-3</li> <li>EN 61000-4-4</li> <li>EN 61000-4-6</li> </ul>
Flammability	PCB compliant with UL 94 V-0
RoHS	Compliant with the European Union Directive 2011/65/EU (RoHS2)
REACH	Compliant with the European Union Regulation No 1907/2006
WEEE	Must be disposed of separately from normal household waste and must be recycled according to local regulations


Ordering Information	
Part Number	KY-FGF-II-CLHS-2ch
Optional accessories	<ul> <li>SFP+ modules</li> <li>Fiber cables</li> <li>GPIO expansion bracket</li> </ul>

### HARDWARE BLOCK DIAGRAM



### **MECHANICAL DRAWINGS**





Dimensions are in millimeters.

#### COMPATIBILITY

KAYA Instruments creates and maintains compatibility and interfaces for the most common and advanced vision image processing libraries and applications. Major support is available for MVTec Halcon, National Instruments' LabVIEW and MathWorks' MATLAB.

Supported vision standards:



Supported vision libraries:













Supported operating systems:







Please check our website for an up-to-date list of other supported libraries and software package.

International Distributor



Sky Blue Microsystems GmbH www.skyblue.de

#### **KAYA Instruments**

Please feel free to contact our sales team for pricing, availability, documentation or customization at info@skyblue.de - we will be happy to provide assistance and consultation

