

Predator II Single CoFSingle CoF Frame Grabber

Innovative Approach

Predator II Single CoF is the best-in-class Frame Grabber, supporting the CoaXPress-over-Fiber (CoF) v2.1 standard. It can receive video streams from Single CoaXPress-over-Fiber (CoF) v2.1 link in single mode. It can also be used for simultaneous capture from multiple cameras. Each link supports standard CoaXPress-over-Fiber (CoF) v2.1 bitrates of up to 10.3125 Gbps. These features make the Predator II Single CoF ideally suited for industrial, defense and aerospace Machine Vision Systems and applications.

Intelligent Design

The **Predator II Single CoF** can easily receive video streams on the CoaXPress-over-Fiber (CoF) link and transmit them to computer memory through the PCle interface. This product also provides an external GPIO for machine control signals, such as triggers, timers, shaft encoders, exposure control and general I/O which can be controlled aside video stream acquisition. Our frame grabber uses standard SFP+ connectors as a CoaXPress-over-Fiber (CoF) v2.1 interface to the camera. It utilizes PCle 2.0 x4 links for communication with Host PC for video uploading and configuration.

Key Features:

- Single CoaXPress-over-Fiber (CoF) link support
- PCI Express card
- PCIe 2.0 x4 bus
- 512 MB DDR3 frame buffer
- Camera controls and triggers
- Link Status LED indication
- Flexible GPIO interface:
 - 4 TTL configurable I/Os
 - 4 LVTTL configurable I/Os
 - 2 LVDS inputs
 - 2 LVDS outputs
 - 4 opto-isolated inputs
 - 4 opto-isolated outputs
 - 4 quadrature rotary encoders
 - Integrated strobe controller
 - 4 timers
- CoaXPress-over-Fiber (CoF) v2.1 compliant
- Multiple camera synchronization
- Multiple Frame Grabbers synchronization
- SFP+ connectors for CoaXPress-over-Fiber (CoF) links
- GUI Interface
- Supporting Windows, Linux OS and Nvidia Jetpack
- API for custom application development
- Plug-in modules for Matlab, HALCON, Cognex and Labview
- Gen<i>Cam compliant
- GenTL support
- Data rates up to 10.3125 Gbps per link
- Transfer rates of up to 1,700 MB/s
- 0 °C to +50 °C operating environment temperatures

TECHNICAL DATA

Mechanical	
Form factor	PCI Express card
Format	Low profile, 4-lane PCI Express card
Cooling method	Passive, requires airflow
Mounting	For insertion in a 4-lane or higher, PCI Express card slot
Connectors	 Ports 1 through 1 via x1 SFP+ connectors for CoaXPress-over-Fiber (CoF) v2.1 interface x1 I/O connector HD DB26 D-sub panel mount (26-pin 3-row) on front bracket
Dimensions	168.65 mm x 68.9 mm (6.6" x 2.7")
Weight	110 g (3.9 oz)

Host Bus	
Standard	PCI Express 2.0
Link width	4 lanes1 or 2 lanes with reduced performance
Link speed	• 5.0 GT/s (PCle 2.0)
Maximum payload size	256 bytes
DMA	 64-bit addressing support Scatter gather support Physical address support (GPU transfers)
Peak delivery bandwidth	2,000 MB/s
Effective (sustained) delivery bandwidth	1,700 MB/s (Host PC dependent)
Power consumption	7 W, excluding camera and I/O power output

Camera / Video Inputs	
Interface standard(s)	CoaXPress-over-Fiber (CoF) v2.1
Status LEDs	1 bicolor status LED per camera connector4 System status LEDs
Number of cameras	Up to 1
Number of links per single camera	Up to 1
Number of streams per single camera	Up to 1
Total number of streams per frame grabber	Up to 1
Synchronization between cameras	Yes
Line-scan cameras supported	Yes
Maximum aggregated camera data transfer rate	10.3 Gbit/s

Supported down-connection speeds	• 10.3125 Gbit/s
Supported up-connection speeds	• 10.3125 Gbit/s
Maximum stream packet size	8,192 bytes
Power over protocol	-
Camera types	 Area-scan cameras: Gray-scale and color (RGB and Bayer CFA) Single-tap (1X-1Y) progressive-scan Single-tap (1X-1Y) interlaced Line-scan cameras: Gray-scale and color RGB
Camera pixel formats supported	 Raw, Monochrome, Bayer, RGB, YUV, YCbCr and RGBA (PFNC names): Raw Mono8, Mono10, Mono12, Mono14, Mono16 BayerXX8, BayerXX10, BayerXX12, BayerXX14, BayerXX16 where XX = GR, RG, GB, or BG RGB8, RGB10, RGB12, RGB14, RGB16 RGBA8, RGBA10, RGBA12, RGBA14, RGBA16 YUV411_8, YUV411_10, YUV411_12, YUV411_14, YUV411_16 YUV422_8, YUV422_10, YUV422_12, YUV422_14, YUV422_16 YUV444_8, YUV444_10, YUV444_12, YUV444_14, YUV444_16 YCbCr601_411_14, YCbCr601_411_16 YCbCr601_422_8, YCbCr601_411_16 YCbCr601_422_14, YCbCr601_422_16 YCbCr601_444_8, YCbCr601_444_10, YCbCr601_444_12, YCbCr601_444_14, YCbCr601_444_16

General Purpose Inputs and Outputs	
Number of lines	 20 I/O lines: 2 differential inputs 2 differential outputs 4 singled-ended TTL inputs/outputs 4 singled-ended LVTTL inputs/outputs 4 opto-isolated inputs] 4 opto-isolated outputs
Usage	 Any System I/O input lines can be connected to any I/O output line Any I/O input line can be used to decode A/B and Z signals of a motion encoder Any I/O input line can generate any trigger event Any I/O input line can trigger a timer
Electrical specifications	 Differential lines - LVDS compatible TTL lines: 5 V TTL compliant LVTTL lines: 3.3 V LVTTL compliant Isolated lines: opto-isolated lines with voltage range up to 30 V
Filter control	 Glitch removal filter for Encoders and Triggers Configurable filter time between 0 µs and 34 ms Filter time resolution of 8 ns
Polarity control	Yes

Encoders	 4 quadrature encoders with A/B and Z inputs 32-bit position counter Forward and backward counting Position trigger support Noise filtering
Timers	4 general purpose timersConfigurable delay and duration32-bit accumulator
Event reporting	 64-bit system timestamp event reporting Each I/O line can generate event on configurable edge Each Timer can generate event Each encoder can generate event

Frame Grabber Synchronization	
Synchronization	Precise area and line-scan cameras synchronization across different frame grabbers

Area-Scan Camera Control	
Trigger	 Precise control of asynchronous reset cameras, with exposure control. Support of camera exposure/readout overlap Support of triggering from encoder or timer Support of external hardware trigger, with optional delay, filtering and trigger decimation
Strobe	Accurate control of the strobe position for strobe light sources. Support of early and late strobe pulses

Line-Scan Camera Control	
Scan/page trigger	 Precise control of start-of-scan and end-of-scan triggers Support of external hardware trigger, with optional delay and filtering Support of triggering from encoder Support of infinite acquisition without missing lines
Line trigger	Support for quadrature motion encoders, with programmable filters, selection of acquisition direction and backward motion compensation
Line strobe	Accurate control of the strobe position for strobe light sources

On-Board Processing	
On-board memory	512 MB DDR3
Bayer De-Mosaic	 Full 16-bit resolution Bilinear 3x3 Bilinear 3x2 for linescan with gradient correction
Color transformation	 Full 16-bit resolution 18-bit coefficients table Color space conversion Gain and Offset
Decimation	Line skip
Additional features	Unpacking of 10/12/14-bit to 16-bit LSB aligned
Frame timestamp	64-bit with 8 ns precision

Data stream statistics	Measurement of: Frame rate CRC Errors Received/Dropped frames Received/Dropped packets Test packets
Event signaling and counting	The application software can be notified of the occurrence of various events: • Newly acquired buffers • I/O events • Timer events • Encoder events

Software	
Host PC operating system	 Microsoft Windows 10 64-bit version Microsoft Windows 11 64-bit version Signed and certified kernel driver supporting Windows 10 and 11 Source code Linux kernel driver (Automaticlly compiled during installation) Tested for Ubuntu 18.04, 20.04 and 22.04 versions Nvidia Xavier AGX (Jetpack 5.1.1 and 4.6.1) Nvidia Orin AGX (Jetpack 5.1.1)
Gen <i>Cam</i>	Support of Gen<i>Cam 3.2</i>Full camera and Frame Grabber parameters configuration
Buffer management	 Circular buffer support Accumulation of several frames/lines to single buffer to reduce CPU load Flexible buffer queuing DMA Buffer filling directly to system memory
GUI	Supported for Windows and Linux OSMulti camera display and configurationImage/video recording and playback
Debugging capabilities	Event loggingStatistics counters
APIs	 Gen<i>Cam, GenTL producer libraries, ANSI C, Python and NET bindings</i> x86_64 dynamic library designed to be used with ISO-compliant C runtime Allows for development of x86_64 applications Plug-in modules for Matlab, HALCON, Cognex and Labview Export straightforward, unified and easy-to-use API across all Grabber types Include practical examples based on API functions, for supported language wrappers Documentation include sample snippets for API usage

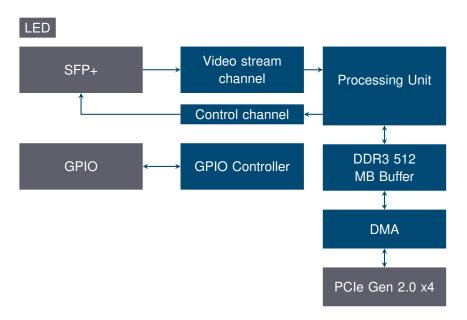
Environmental Conditions	
Operating ambient air temperature	0 °C to +50 °C (32 °F to +122 °F)
Operating ambient air humidity	10% to 90% RH non-condensing
Storage ambient air temperature	-20 °C to +70 °C (-4 °F to +158 °F)

Storage ambient air humidity	10% to 90% RH non-condensing
Shock/Vibration	-

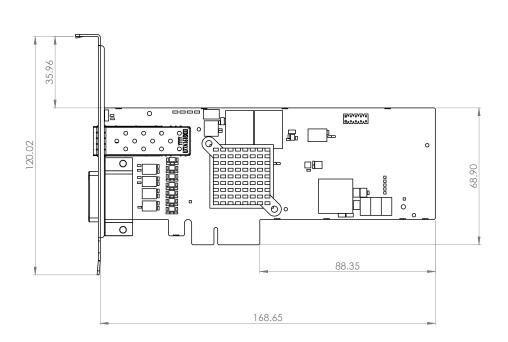
Certifications	
Electromagnetic - EMC standards	 The European Council EMC Directive 2004/108/EC The Unites States FCC rule 47 CFR 15
EMC - Emission	EN 55022:2010 Class BFCC 47 Part 15 Class B
EMC - Immunity	 EN 55024:2010 Class B EN 61000-4-3 EN 61000-4-4 EN 61000-4-6
Flammability	PCB compliant with UL 94 V-0
RoHS	Compliant with the European Union Directive 2011/65/EU (RoHS2)
REACH	Compliant with the European Union Regulation No 1907/2006
WEEE	Must be disposed of separately from normal household waste and must be recycled according to local regulations

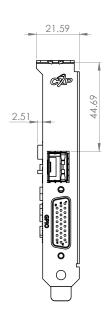
Ordering Information	
Part Number	KY-FGP-II-COF
Optional accessories	SFP+ modulesFiber cables
Accessories Included	-

HARDWARE BLOCK DIAGRAM



MECHANICAL DRAWINGS





Dimensions are in millimeters.

COMPATIBILITY

KAYA Instruments creates and maintains compatibility and interfaces for the most common and advanced vision image processing libraries and applications. Major support is available for MVTec Halcon, National Instruments' LabVIEW and MathWorks' MATLAB.

Supported vision standards:



Supported vision libraries:













Supported operating systems:







Please check our website for an up-to-date list of other supported libraries and software package.

International Distributor



Sky Blue Microsystems GmbH www.skyblue.de

KAYA Instruments

Please feel free to contact our sales team for pricing, availability, documentation or customization at our e-mails - we will be happy to provide assistance and consultation.

